

CONFIDENTIALITY/SECURITY

Information obtained from and about Taigum Square, QLD in the course of the roof safety systems consulting services will be treated as strictly confidential. This information will only be used in the compilation and presentation of this report to Taigum Square, QLD and not to any other source.

DISCLAIMER

Judgements as to the suitability of information herein for the client's purposes are necessarily the client's responsibility. This report does not constitute legal advice. Therefore, although reasonable care has been taken in the preparation of such information, Safemaster Safety Products extends no warranties, makes no representation and assumes no responsibility as to the accuracy or suitability of such information for application to the client's intended purposes or for consequences of its use.

CONTACT THE INSPECTOR

Should you have any difficulty in understanding anything outlined within this report then you should immediately contact the inspector and have the matter explained to you. If you have any questions at all or require any clarification then contact the inspector prior to acting on this report.

The audit report was carried out by:

James Townsend (Safemaster Safety Products) 31-33 Catalano Road, Canning Vale 6155

PH: (08) 6218 5158 EMAIL: inspections@safemaster.net.au

Signed for and on behalf of Safemaster Safety Products:

James Townsend (Recertifications Technician)

DOCUMENT STATUS & DISTRIBUTION RECORD

VERSION	AUTHOR	DATE	DESCRIPTION	RECIPIENT
1.0	SAFEMASTER	08/08/2017	Final copy issued to client for review	Doug Smith

Taigum Square, QLD 4018

CLIENT	BUILDINGS INSPECTED	SYSTEMS INSPECTED
Taigum Square	Taigum Square, QLD 4018	Anchor Points Signage Hatch Handrail Ladder Stair Static Line Mechanical Platform Roof Walkway

DATE OF INSPECTION

29/04/17

INSPECTORS

James Townsend

REPORT REVIEWED BY

Richard Wilkinson (Service Manager)

DESCRIPTION

Safemaster Safety Products, a height safety and compliance consultancy, and system design/manufacture/install/certification provider has been commissioned by Taigum Square to carry out an audit, inspection and recommendations, followed by re-certification of the roof safety systems installed on Taigum Square, QLD 4018.

This report is presented in relation to a comprehensive roof safety system audit, inspection and re-certification carried out by Safemaster's team of competent inspectors on 29th April 2017, which includes obtaining documentation ahead of the inspection, inspecting all existing roof safety equipment, checking policies and procedures at site level, and interviewing Taigum Square's health and safety representatives on site.

EXECUTIVE SUMMARY

Safemaster Safety Products were engaged by Taigum Square to conduct an Audit and recertify the working at heights safety systems and equipment at the Taigum Square in Taigum, Queensland.

The purpose of the audit was to identify and communicate any risks and non-compliance issues at the centre that don't comply with the Australian Standards, Codes of Practice, Acts and Regulations and to form a basis for defining a safe system of work for staff and contractors as required under the current legislation.

Taigum Square is a sub-regional shopping centre approximately 23,151m² consisting of 1 main building and various out-buildings. Included in this report is the main shopping mall structure.

Safemaster conducted the audit on the 29/04/2017. The layout plans for the height safety system were not available Safemaster has established its own layout plan form the audit. The audit was conducted by Mr James Townsend. The review of the audit was completed by Mr Richard Wilkinson.

Safemaster gained access to the main roof area via the internal main access steps in a general store. The height safety system at the Taigum Square mainly consists of anchor points, walkway systems, handrails and ladders. There are many major main plant decks that hold the serviceable items, and some of the HVAC and mechanical equipment are spread over the roof. In the main, the access and egress ways to the serviceable items are installed and are in good order and condition. The layout and serviceability of the anchor points was found to be in compliance with the current standards.

Included in this report is a list of non-compliant issues that are identified in our findings and recommendations. Safemaster recommends that all items are addressed stating from the most severe as soon as possible. In addressing the items of non-compliance Taigum Square will be addressing the key performance requirements for providing a suitable access and egress safety system on the Taigum Square.

TABLE OF CONTENTS

1. METHODOLOGY	6
1.1 INSPECTION METHODOLOGY	7
1.2 RISK ASSESSMENT	7
2. AUDIT & INSPECTION	9
2.1 FNDINGS & RECOMMENDATIONS	<u>1</u> 0
2.2 INSPECTION LOG RECORD	/4
3. ATTACHMENTS	77
3.1 DEFINITIONS	78
3.2 AUSTRALIAN STANDARD REFERENCES	79
3.3 SAFE WORK PROCEDURE	84



1.1 INSPECTION METHODOLOGY

The audit has been carried out by Safemaster's team of competent inspectors to evaluate the roof safety system on Taigum Square, QLD 4018.

The audit and inspection is based on:

- Risk Assessment- Hierarchy of Control
- Safemaster Blueprints
- · Vicinity Risk Matrix
- Work Health and Safety Regulations 2012
- Managing the Risk of Falls at the Workplace
- AS/NZS 1891 (Series)- Industrial Fall Arrest Systems and Devices
- AS/NZS 5532-2013 'Anchor Points'
- AS/NZS 1319-1994 'Safety Signs for the Occupational Environment'
- AS/NZS 1657-2013 'Fixed Platforms, Walkways, Stairways and Ladders- Design, Construction and Installation'

The inspection was conducted on all roof levels, with careful visual examination of all existing roof safe equipment, including photographical documentations of various potential hazards (refer to section 2.1 Finding & Recommendations).

TESTING INSTRUMENT

Product: HILTI Tester

1.2 RISK ASSESSMENT

HAZARD IDENTIFICATION

In performing the hazard identification in association with roof works at Taigum Square, QLD 4018, the following activities have been identified as possibly exposing workers to falls:

- General maintenance of the structural and external elements of the building such as window/gutters/downpipes cleaning and general roof and facade repairs and maintenance
- Periodic maintenance and repair of roof mounted mechanical systems on a fragile roof surface and near an unprotected open edge
- Work on sloping or slippery surface where it is difficult to maintain balance
- Other tasks requiring workers to access the roof or work at height

Page 7

RISK ASSESSMENT & CONTROL

In performing the risk assessment and risk control, it is clear that the elimination risk control strategy is not practical as the needs for maintenance or repairing the building are unavoidable. The risk for workers exposed to significant fall hazards has been assessed as **high**.

As control measures, Taigum Square has made effort to implement a permanent roof safety system to manage the risks of workers falling from height to as low as is reasonably practicable.

The existing permanent equipment to provide and maintain a safe system of work, includes:

- Fall prevention system (Handrail system) to prevent a person falling any distance, or where this is not practicable,
- An Access system (Permanent ladders and Stairs, Walkway, Signage) to allow a person to gain access to a work area safely and,
- A Fall arrest system (Anchorages) to stop a falling person under safe conditions by limiting the distance and/or force of the fall, as it is not reasonably practicable to provide a fall prevention/ work positioning system.

HIERARCHY OF CONTROL

HAZARD IDENTIFICATION & RISK ASSESSMENT

Identify the hazards (eg a fall) and assess the likehood and consequence of each



ELIMINATION

Eliminate the need to access the fall-risk area, e.g, by relocating plant or items requiring inspection or maintenance



SUBSTITUTION

Provide alternative means of access to the point or item which avoids the risk of fall



ISOLATION

Barricade or enclose the fall risks so that it cannot be reached



FALL PROTECTION

Provide personal protective equipment which either prevents a fall or reduces the risk or severity of a fall or, in the event of a fall, minimizes the risk of injury



No	Photo of Hazard	Details of Hazard	Details of Risk	Existing/ Immediate Control Measure	Curre nt Risk Level	Proposed Permanent Solution	Resid ual Risk Asse ssme nt	Details of Action Taken	Status	Reference
01	Building: General Stores Location Reference: LOI Task: Access to the roof									
		Toe board is missing at landing	Head Injury	Awareness induction	Med	Toe board to be installed	Low	Client advised	Outsta nding	OH&S REGULATIONS 3.7 AS/NZS 1657- 2013 4.6
02	Building: General Stores Location Reference: LO2 Task: Access to the tower									
		Headroom is less than required minimum	Head Injury	Awareness induction	Med	"Warning-Low headroom" signs to be installed	Low	Client advised	Outsta nding	OH&S REGULATIONS 3.7 AS/NZS 1657- 2013 3.1.5

Taigum Square, QLD 4018

No	Photo of Hazard	Details of Hazard	Details of Risk	Existing/ Immediate Control Measure	Curre nt Risk Level	Proposed Permanent Solution	Resid ual Risk Asse ssme nt	Details of Action Taken	Status	Reference
03	Building: General Stores Location Reference: LO3 Task: Access to the roof									
		Bottom tread height is less than required minimum	Trips, Slips and Falls	Awareness induction	Med	Landing platform to level with the bottom tread to be installed	Low	Client advised	Outsta nding	OH&S REGULATIONS 3.7 AS/NZS 1657- 2013 7.4.3.4
04	Building: General Stores Location Reference: LO3 Task: Access to the roof									
		No height safety system installed (Parapet wall height is less than required minimum)	Trips, Slips and Falls	Awareness induction	High	Additional handrail section to be installed	Low	Client advised	Outsta nding	OH&S REGULATIONS 3.55

Safemaster Safety Products PH: (08) 6243 3111 Fax: (08) 9456 5014

No	Photo of Hazard	Details of Hazard	Details of Risk	Existing/ Immediate Control Measure	Curre nt Risk Level	Proposed Permanent Solution	Resid ual Risk Asse ssme nt	Details of Action Taken	Status	Reference
05	Building: General Stores Location Reference: LO4 Task: Access to the roof									
		No height safety system installed	Trips, Slips and Falls	Awareness induction	High	Fall arrest anchors and Access ladder including handrails to be installed	Low	Client advised	Outsta nding	OH&S REGULATIONS 3.55 & 3.7 AS/NZS 1657- 2013 3.1.4
06	Building: General Stores Location Reference: LO5 Task: Access to the roof									
		No height safety system installed	Trips, Slips and Falls	Awareness induction	High	Fall arrest anchors and Access ladder including handrails to be installed	Low	Client advised	Outsta nding	OH&S REGULATIONS 3.55 & 3.7 AS/NZS 1657- 2013 3.1.4

No	Photo of Hazard	Details of Hazard	Details of Risk	Existing/ Immediate Control Measure	Curre nt Risk Level	Proposed Permanent Solution	Resid ual Risk Asse ssme nt	Details of Action Taken	Status	Reference
07	Building: General Stores Location Reference: LO6 Task: Access to the A/c units									
		No safe access to the A/c units	Trips, Slips and Falls	N/A	Low	Supply walkway to the A/c units	Low	Client advised	Outsta nding	-
08	Building: BIG W Location Reference: LO7 Task: Access to the A/c units									
		No safe access to the A/c units	Trips, Slips and Falls	N/A	Low	Supply walkway to the A/c units	Low	Client advised	Outsta nding	-

No	Photo of Hazard	Details of Hazard	Details of Risk	Existing/ Immediate Control Measure	Curre nt Risk Level	Proposed Permanent Solution	Resid ual Risk Asse ssme nt	Details of Action Taken	Status	Reference
09	Building: BIG W Location Reference: LO8 Task: Access to the roof									
		No safe access to the A/c units	Trips, Slips and Falls	N/A	Low	Supply walkway to the A/c units	Low	Client advised	Outsta nding	-
10	Building: BIG W Location Reference: LO9 Task: Access to the roof									
		No height safety system installed	Trips, Slips and Falls	Awareness induction	High	Fall arrest anchors to be installed	Low	Client advised	Outsta nding	OH&S REGULATIONS 3.55

No	Photo of Hazard	Details of Hazard	Details of Risk	Existing/ Immediate Control Measure	Curre nt Risk Level	Proposed Permanent Solution	Resid ual Risk Asse ssme nt	Details of Action Taken	Status	Reference
11	Building: BIG W Location Reference: L10 Task: Access to the A/c units									
		No safe access to the A/c units	Trips, Slips and Falls	N/A	Low	Supply walkway to the A/c units	Low	Client advised	Outsta nding	-
12	Building: BIG W Location Reference: L11 Task: Restrict access to the roof									
		No height safety system installed (No serviceable items)	Trips, Slips and Falls	Awareness induction	High	"EWP Access Only" sign to be installed	Low	Client advised	Outsta nding	OH&S REGULATIONS 3.55 & 3.11

No	Photo of Hazard	Details of Hazard	Details of Risk	Existing/ Immediate Control Measure	Curre nt Risk Level	Proposed Permanent Solution	Resid ual Risk Asse ssme nt	Details of Action Taken	Status	Reference
13	Building: BIG W Location Reference: L12 Task: Access to the roof									
		No height safety system installed	Trips, Slips and Falls	Awareness induction	High	Fall arrest anchors and Access ladder including handrails to be installed	Low	Client advised	Outsta nding	OH&S REGULATIONS 3.55 AS/NZS 1657- 2013 3.1.4
14	Building: BIG W Location Reference: L13 Task: Access to the roof									
		Toe board is missing at landing	Trips, Slips and Falls	Awareness induction	Med	Toe board to be installed	Low	Client advised	Outsta nding	OH&S REGULATIONS 3.7 AS/NZS 1657- 2013 4.6

Safemaster Safety Products PH: (08) 6243 3111

No	Photo of Hazard	Details of Hazard	Details of Risk	Existing/ Immediate Control Measure	Curre nt Risk Level	Proposed Permanent Solution	Resid ual Risk Asse ssme nt	Details of Action Taken	Status	Reference
15	Building: BIG W Location Reference: L13 Task: Access to the roof									
		No height safety system installed	Trips, Slips and Falls	Awareness induction	High	Ladder access bracket, Anchor strop and Fall arrest anchors to be installed	Low	Client advised	Outsta nding	OH&S REGULATIONS 3.55
16	Building: BIG W Location Reference: L14 Task: Access to the A/c units									
		No safe access to the A/c units	Trips, Slips and Falls	N/A	Low	Supply walkway to the A/c units	Low	Client advised	Outsta nding	-

No	Photo of Hazard	Details of Hazard	Details of Risk	Existing/ Immediate Control Measure	Curre nt Risk Level	Proposed Permanent Solution	Resid ual Risk Asse ssme nt	Details of Action Taken	Status	Reference
17	Building: BIG W Location Reference: L15 Task: Access to the roof									
		No height safety system installed (Parapet wall is less than required minimum)	Trips, Slips and Falls	Awareness induction	High	Fall arrest anchors to be installed	Low	Client advised	Outsta nding	OH&S REGULATIONS 3.55
18	Building: BIG W Location Reference: L16 Task: Access to the plant deck									
		Landing is less than required minimum	Trips, Slips and Falls	Awareness induction	Med	Landing platform to be installed	Low	Client advised	Outsta nding	OH&S REGULATIONS 3.7 AS/NZS 1657- 2013 7.3.6

No	Photo of Hazard	Details of Hazard	Details of Risk	Existing/ Immediate Control Measure	Curre nt Risk Level	Proposed Permanent Solution	Resid ual Risk Asse ssme nt	Details of Action Taken	Status	Reference
19	Building: BIG W Location Reference: L16 Task: Access to the plant deck									
		Gap between handrail and permanent structure is greater than required maximum	Trips, Slips and Falls	Awareness induction	Med	Gap to be closed	Low	Client advised	Outsta nding	OH&S REGULATIONS 3.7 AS/NZS 1657- 2013 4.4
20	Building: BIG W Location Reference: L17 Task: Access to the plant deck									
		Gap between grating panels are greater than required maximum	Trips, Slips and Falls	Awareness induction	Med	Gap to be closed	Low	Client advised	Outsta nding	OH&S REGULATIONS 3.6 AS/NZS 1657- 2013 3.2.3.4

No	Photo of Hazard	Details of Hazard	Details of Risk	Existing/ Immediate Control Measure	Curre nt Risk Level	Proposed Permanent Solution	Resid ual Risk Asse ssme nt	Details of Action Taken	Status	Reference
21	Building: BIG W Location Reference: L17 Task: Access to the plant deck									
		Gap between plant deck and unit is greater than required maximum	Trips, Slips and Falls	Awareness induction	Med	Mid rail to be installed	Low	Client advised	Outsta nding	OH&S REGULATIONS 3.6 AS/NZS 1657- 2013 4.4
22	Building: BIG W Location Reference: L17 Task: Access to the plant deck									
		Gap between grating panels are greater than required maximum	Trips, Slips and Falls	Awareness induction	Med	Gap to be closed	Low	Client advised	Outsta nding	OH&S REGULATIONS 3.6 AS/NZS 1657- 2013 3.2.3.4

No	Photo of Hazard	Details of Hazard	Details of Risk	Existing/ Immediate Control Measure	Curre nt Risk Level	Proposed Permanent Solution	Resid ual Risk Asse ssme nt	Details of Action Taken	Status	Reference
23	Building: General Stores Location Reference: L18 Task: Restrict access to the roof									
		No height safety system installed	Trips, Slips and Falls	Restrict Access	High	"EWP Access Only" sign to be installed	Low	Client advised	Outsta nding	OH&S REGULATIONS 3.55 & 3.11
24	Building: BIG W Location Reference: L19 Task: Restrict access to the roof									
	EIG W GARGEN BNOP	No height safety system installed	Trips, Slips and Falls	Restrict Access	High	"EWP Access Only" signs to be installed	Low	Client advised	Outsta nding	OH&S REGULATIONS 3.55 & 3.11

Safemaster Safety Products PH: (08) 6243 3111

No	Photo of Hazard	Details of Hazard	Details of Risk	Existing/ Immediate Control Measure	Curre nt Risk Level	Proposed Permanent Solution	Resid ual Risk Asse ssme nt	Details of Action Taken	Status	Reference
25	Building: General Stores Location Reference: L20 Task: Restrict access to the roof									
	(E) CIV AMADON BROP	No height safety system installed	Trips, Slips and Falls	Restrict Access	High	"EWP Access Only" sign to be installed	Low	Client advised	Outsta nding	OH&S REGULATIONS 3.55 & 3.11
26	Building: Best & Less Location Reference: L21 Task: Access to the roof									
		No height safety system installed (Parapet wall height is less than required minimum)	Trips, Slips and Falls	Awareness induction	High	Fall arrest anchors to be installed	Low	Client advised	Outsta nding	OH&S REGULATIONS 3.55

Taigum Square, QLD 4018

No	Photo of Hazard	Details of Hazard	Details of Risk	Existing/ Immediate Control Measure	Curre nt Risk Level	Proposed Permanent Solution	Resid ual Risk Asse ssme nt	Details of Action Taken	Status	Reference
27	Building: Best & Less Location Reference: L22 Task: Access to the A/c units									
		No safe access to the A/c units	Trips, Slips and Falls	N/A	Low	Supply walkway to the A/c units	Low	Client advised	Outsta nding	-
28	Building: Best & Less Location Reference: L23 Task: Access to the A/c unit									
		No safe access to the A/c unit	Trips, Slips and Falls	N/A	Low	Supply walkway to the A/c units	Low	Client advised	Outsta nding	-

Safemaster Safety Products PH: (08) 6243 3111 Fax: (08) 9456 5014

No	Photo of Hazard	Details of Hazard	Details of Risk	Existing/ Immediate Control Measure	Curre nt Risk Level	Proposed Permanent Solution	Resid ual Risk Asse ssme nt	Details of Action Taken	Status	Reference
29	Building: Best & Less Location Reference: L24 Task: Access to the roof									
		No height safety system installed	Trips, Slips and Falls	Awareness induction	High	Fall arrest anchor to be installed	Low	Client advised	Outsta nding	OH&S REGULATIONS 3.55
30	Building: General Stores Location Reference: 25 Task: Access to the roof									
		No height safety system installed	Trips, Slips and Falls	Awareness induction	High	Fall arrest anchors, Access ladder including handrails to be installed	Low	Client advised	Outsta nding	OH&S REGULATIONS 3.55 & 3.7 AS/NZS 1657- 2013 3.1.4

No	Photo of Hazard	Details of Hazard	Details of Risk	Existing/ Immediate Control Measure	Curre nt Risk Level	Proposed Permanent Solution	Resid ual Risk Asse ssme nt	Details of Action Taken	Status	Reference
31	Building: General Stores Location Reference: L26 Task: Restrict access to the roof									
		No height safety system installed	Trips, Slips and Falls	Awareness induction	High	"EWP Access Only" signs to be installed	Low	Client advised	Outsta nding	OH&S REGULATIONS 3.7 AS/NZS 1657- 2013 7.3.3.1
32	Building: General Stores Location Reference: L27 Task: Access to the plant deck									
		Landing at base is less than required minimum and Top tread not levelled with landing. Non-complaint ladder	Trips, Slips and Falls	Awareness induction	Med	Existing non- complaint ladder to be removed and access ladder including handrails to be installed	Low	Client advised	Outsta nding	OH&S REGULATIONS 3.7 AS/NZS 1657- 2013 7.4.3.3 & 7.3.6

Safemaster Safety Products PH: (08) 6243 3111

Fax: (08) 9456 5014

No	Photo of Hazard	Details of Hazard	Details of Risk	Existing/ Immediate Control Measure	Curre nt Risk Level	Proposed Permanent Solution	Resid ual Risk Asse ssme nt	Details of Action Taken	Status	Reference
33	Building: General Stores Location Reference: L28 Task: Access to the plant deck									
		Walkway panel is missing	Trips, Slips and Falls	Awareness induction	Med	Walkway panel to be installed	Low	Client advised	Outsta nding	OH&S REGULATIONS 3.6 AS/NZS 1657- 2013 3.2.3.4
34	Building: General Stores Location Reference: L28 Task: Access to the plant deck									
		Gap between panels are greater than required maximum	Trips, Slips and Falls	Awareness induction	Med	Gap to be closed	Low	Client advised	Outsta nding	OH&S REGULATIONS 3.6 AS/NZS 1657- 2013 3.2.3.4

No	Photo of Hazard	Details of Hazard	Details of Risk	Existing/ Immediate Control Measure	Curre nt Risk Level	Proposed Permanent Solution	Resid ual Risk Asse ssme nt	Details of Action Taken	Status	Reference
35	Building: General Stores Location Reference: L28 Task: Access to the plant deck									
		Walkway panel is missing	Trips, Slips and Falls	Awareness induction	Med	Walkway panel to be installed	Low	Client advised	Outsta nding	OH&S REGULATIONS 3.6 AS/NZS 1657- 2013 3.2.3.4
36	Building: General Stores Location Reference: L28 Task: Access to the plant deck									
		Pipes installed over the walkway path	Trips, Slips and Falls	Awareness induction	Med	Step over to be installed	Low	Client advised	Outsta nding	OH&S REGULATIONS 3.6 AS/NZS 1657- 2013 3.1.4

No	Photo of Hazard	Details of Hazard	Details of Risk	Existing/ Immediate Control Measure	Curre nt Risk Level	Proposed Permanent Solution	Resid ual Risk Asse ssme nt	Details of Action Taken	Status	Reference
37	Building: General Stores Location Reference: 228 Task: Access to the plant deck									
		Pipes installed over the walkway path	Trips, Slips and Falls	Awareness induction	Med	Step over to be installed	Low	Client advised	Outsta nding	OH&S REGULATIONS 3.6 AS/NZS 1657- 2013 3.1.4
38	Building: General Stores Location Reference: 228 Task: Access to the plant deck									
		Variation in height between plant deck and roof is greater than required maximum	Trips, Slips and Falls	Awareness induction	Med	Access ladder including handrails to be installed	Low	Client advised	Outsta nding	OH&S REGULATIONS 3.7 AS/NZS 1657- 2013 3.1.4

No	Photo of Hazard	Details of Hazard	Details of Risk	Existing/ Immediate Control Measure	Curre nt Risk Level	Proposed Permanent Solution	Resid ual Risk Asse ssme nt	Details of Action Taken	Status	Reference
39	Building: General Stores Location Reference: L28 Task: Access to the plant deck									
		Variation in height between plant deck and roof is greater than required maximum	Trips, Slips and Falls	Awareness induction	Med	Handrails to be installed	Low	Client advised	Outsta nding	OH&S REGULATIONS 3.6 AS/NZS 1657- 2013 4.4
40	Building: General Stores Location Reference: L28 Task: Access to the plant deck									
		Variation in height between plant deck and roof is greater than required maximum	Trips, Slips and Falls	Awareness induction	Med	Handrails to be installed	Low	Client advised	Outsta nding	OH&S REGULATIONS 3.6 AS/NZS 1657- 2013 4.4

Safemaster Safety Products PH: (08) 6243 3111

Fax: (08) 9456 5014

Taigum Square, QLD 4018

No	Photo of Hazard	Details of Hazard	Details of Risk	Existing/ Immediate Control Measure	Curre nt Risk Level	Proposed Permanent Solution	Resid ual Risk Asse ssme nt	Details of Action Taken	Status	Reference
41	Building: General Stores Location Reference: L28 Task: Access to the plant deck									
		Gap between handrails is greater than required maximum	Trips, Slips and Falls	Awareness induction	Med	Gap to be closed	Low	Client advised	Outsta nding	OH&S REGULATIONS 3.6 AS/NZS 1657- 2013 4.4
42	Building: General Stores Location Reference: L29 Task: Access to the plant deck									
		Bottom tread height is less than required minimum and top tread not levelled with landing	Trips, Slips and Falls	Awareness induction	Med	Existing ladder to be removed and Access ladder including handrails to be installed	Low	Client advised	Outsta nding	OH&S REGULATIONS 3.7 AS/NZS 1657- 2013 7.4.3.3 & 7.4.3.4

Safemaster Safety Products PH: (08) 6243 3111 Fax: (08) 9456 5014

No	Photo of Hazard	Details of Hazard	Details of Risk	Existing/ Immediate Control Measure	Curre nt Risk Level	Proposed Permanent Solution	Resid ual Risk Asse ssme nt	Details of Action Taken	Status	Reference
43	Building: General Stores Location Reference: 29 Task: Access to the plant deck									
		Gap between handrails is greater than required maximum	Trips, Slips and Falls	Awareness induction	Med	Gap to be closed	Low	Client advised	Outsta nding	OH&S REGULATIONS 3.6 AS/NZS 1657- 2013 4.4
44	Building: General Stores Location Reference: 29 Task: Access to the plant deck									
		Sharp edges on handrails	Hand Injury	Awareness induction	Med	Tek screws to be replaced with rivets	Low	Client advised	Outsta nding	OH&S REGULATIONS 3.6 AS/NZS 1657- 2013 5.6

No	Photo of Hazard	Details of Hazard	Details of Risk	Existing/ Immediate Control Measure	Curre nt Risk Level	Proposed Permanent Solution	Resid ual Risk Asse ssme nt	Details of Action Taken	Status	Reference
45	Building: General Stores Location Reference: L29 Task: Access to the plant deck									
		Variation in height between plant deck and roof is greater than required maximum	Trips, Slips and Falls	Awareness induction	Med	Handrails to be installed	Low	Client advised	Outsta nding	OH&S REGULATIONS 3.6 AS/NZS 1657- 2013 4.4
46	Building: General Stores Location Reference: 29 Task: Access to the plant deck									
		Variation in height between plant deck and roof is greater than required maximum	Trips, Slips and Falls	Awareness induction	Med	Access ladder including handrails to be installed	Low	Client advised	Outsta nding	OH&S REGULATIONS 3.7 AS/NZS 1657- 2013 3.1.4

Safemaster Safety Products PH: (08) 6243 3111

Fax: (08) 9456 5014

Taigum Square, QLD 4018

No	Photo of Hazard	Details of Hazard	Details of Risk	Existing/ Immediate Control Measure	Curre nt Risk Level	Proposed Permanent Solution	Resid ual Risk Asse ssme nt	Details of Action Taken	Status	Reference
47	Building: General Stores Location Reference: L30 Task: Access to the A/c unit									
		No safe access to the A/c unit	Trips, Slips and Falls	N/A	Low	Supply walkway to the A/c unit	Low	Client advised	Outsta nding	-
48	Building: General Stores Location Reference: L31 Task: Restrict access to the roof									
		Brittle and fragile roof (Non-trafficable roof)	Trips, Slips and Falls	Restrict Access	High	"Warning - Brittle and Fragile Roof" signs to be installed	Low	Client advised	Outsta nding	OH&S REGULATIONS 3.57

Safemaster Safety Products PH: (08) 6243 3111 Fax: (08) 9456 5014

No	Photo of Hazard	Details of Hazard	Details of Risk	Existing/ Immediate Control Measure	Curre nt Risk Level	Proposed Permanent Solution	Resid ual Risk Asse ssme nt	Details of Action Taken	Status	Reference
49	Building: General Stores Location Reference: L32 Task: Access to the plant deck									
		Bottom tread height is less than required minimum and top tread not levelled with landing	Trips, Slips and Falls	Awareness induction	Med	Existing ladder to be removed and Access ladder including handrails to be installed	Low	Client advised	Outsta nding	OH&S REGULATIONS 3.7 AS/NZS 1657- 2013 7.4.3.3 & 7.4.3.4
50	Building: General Stores Location Reference: L32 Task: Access to the plant deck									
		Gap between handrails is greater than required maximum	Trips, Slips and Falls	Awareness induction	Med	Gap to be closed	Low	Client advised	Outsta nding	OH&S REGULATIONS 3.6 AS/NZS 1657- 2013 4.4

Taigum Square, QLD 4018

No	Photo of Hazard	Details of Hazard	Details of Risk	Existing/ Immediate Control Measure	Curre nt Risk Level	Proposed Permanent Solution	Resid ual Risk Asse ssme nt	Details of Action Taken	Status	Reference
51	Building: General Stores Location Reference: L32 Task: Access to the plant deck									
		Sharp edges on handrails	Hand Injury	Awareness induction	Med	Tek screws to be replaced with rivets	Low	Client advised	Outsta nding	OH&S REGULATIONS 3.6 AS/NZS 1657- 2013 5.6
52	Building: General Stores Location Reference: L32 Task: Access to the plant deck									
		Variation in height between plant deck and roof is greater than required maximum	Trips, Slips and Falls	Awareness induction	Med	Handrails to be installed	Low	Client advised	Outsta nding	OH&S REGULATIONS 3.6 AS/NZS 1657- 2013 4.4

Safemaster Safety Products PH: (08) 6243 3111 Fax: (08) 9456 5014

No	Photo of Hazard	Details of Hazard	Details of Risk	Existing/ Immediate Control Measure	Curre nt Risk Level	Proposed Permanent Solution	Resid ual Risk Asse ssme nt	Details of Action Taken	Status	Reference
53	Building: General Stores Location Reference: 22 Task: Access to the plant deck									
		Variation in height between plant deck and roof is greater than required maximum	Trips, Slips and Falls	Awareness induction	Med	Access ladder including handrails and step over to be installed	Low	Client advised	Outsta nding	OH&S REGULATIONS 3.7 AS/NZS 1657- 2013 3.1.4
54	Building: General Stores Location Reference: L33 Task: Access to the A/c units									
		No safe access to the A/c units	Trips, Slips and Falls	N/A	Low	Supply walkway to the A/c units	Low	Client advised	Outsta nding	-

No	Photo of Hazard	Details of Hazard	Details of Risk	Existing/ Immediate Control Measure	Curre nt Risk Level	Proposed Permanent Solution	Resid ual Risk Asse ssme nt	Details of Action Taken	Status	Reference
55	Building: General Stores Location Reference: L34 Task: Access to the A/c units									
		No safe access to the A/c units	Trips, Slips and Falls	N/A	Low	Supply walkway to the A/c units	Low	Client advised	Outsta nding	-
56	Building: General Stores Location Reference: L35 Task: Access to the roof									
		Roof walkway not secured to roof	Trips, Slips and Falls	Awareness induction	Med	Roof walkway to be re-installed	Low	Client advised	Outsta nding	OH&S REGULATIONS 3.6

No	Photo of Hazard	Details of Hazard	Details of Risk	Existing/ Immediate Control Measure	Curre nt Risk Level	Proposed Permanent Solution	Resid ual Risk Asse ssme nt	Details of Action Taken	Status	Reference
57	Building: General Stores Location Reference: L36 Task: Access to the plant deck									
		Bottom tread height is less than required minimum and top tread not levelled with landing	Trips, Slips and Falls	Awareness induction	Med	Existing ladder to be removed and Access ladder including handrails to be installed	Low	Client advised	Outsta nding	OH&S REGULATIONS 3.7 AS/NZS 1657- 2013 7.4.3.3 & 7.4.3.4
58	Building: General Stores Location Reference: L36 Task: Access to the plant deck									
		Sharp edges on handrails	Hand Injury	Awareness induction	Med	Tek screws to be replaced with rivets	Low	Client advised	Outsta nding	OH&S REGULATIONS 3.6 AS/NZS 1657- 2013 5.6

No	Photo of Hazard	Details of Hazard	Details of Risk	Existing/ Immediate Control Measure	Curre nt Risk Level	Proposed Permanent Solution	Resid ual Risk Asse ssme nt	Details of Action Taken	Status	Reference
59	Building: General Stores Location Reference: L36 Task: Access to the plant deck									
		Pipe installed over the walkway path	Trips, Slips and Falls	Awareness induction	Med	Step over to be installed	Low	Client advised	Outsta nding	OH&S REGULATIONS 3.6 AS/NZS 1657- 2013 3.1.4
60	Building: General Stores Location Reference: L36 Task: Access to the plant deck									
		Variation in height between plant deck and roof is greater than required maximum	Trips, Slips and Falls	Awareness induction	Med	Handrail to be installed	Low	Client advised	Outsta nding	OH&S REGULATIONS 3.6 AS/NZS 1657- 2013 4.4

No	Photo of Hazard	Details of Hazard	Details of Risk	Existing/ Immediate Control Measure	Curre nt Risk Level	Proposed Permanent Solution	Resid ual Risk Asse ssme nt	Details of Action Taken	Status	Reference
61	Building: General Stores Location Reference: L37 Task: Access to the roof									
		Roof walkway not secured to roof	Trips, Slips and Falls	Awareness induction	Med	Roof walkway to be re-installed	Low	Client advised	Outsta nding	OH&S REGULATIONS 3.6
62	Building: General Stores Location Reference: L38 Task: Access to the plant deck									
		Bottom tread height is less than required minimum and top tread not levelled with landing	Trips, Slips and Falls	Awareness induction	Med	Existing ladder to be removed and Access ladder including handrails to be installed	Low	Client advised	Outsta nding	OH&S REGULATIONS 3.7 AS/NZS 1657- 2013 7.4.3.3 & 7.4.3.4

No	Photo of Hazard	Details of Hazard	Details of Risk	Existing/ Immediate Control Measure	Curre nt Risk Level	Proposed Permanent Solution	Resid ual Risk Asse ssme nt	Details of Action Taken	Status	Reference
63	Building: General Stores Location Reference: L38 Task: Access to the plant deck									
		Sharp edges on handrails	Hand Injury	Awareness induction	Med	Tek screws to be replaced with rivets	Low	Client advised	Outsta nding	OH&S REGULATIONS 3.6 AS/NZS 1657- 2013 5.6
64	Building: General Stores Location Reference: L38 Task: Access to the plant deck									
		Gap between handrail and permanent structure is greater than required maximum	Trips, Slips and Falls	Awareness induction	Med	Handrail to be extended	Low	Client advised	Outsta nding	OH&S REGULATIONS 3.6 AS/NZS 1657- 2013 4.4

Safemaster Safety Products PH: (08) 6243 3111 Fax: (08) 9456 5014

No	Photo of Hazard	Details of Hazard	Details of Risk	Existing/ Immediate Control Measure	Curre nt Risk Level	Proposed Permanent Solution	Resid ual Risk Asse ssme nt	Details of Action Taken	Status	Reference
65	Building: General Stores Location Reference: L38 Task: Access to the plant deck									
		Pipes installed over the walkway path	Trips, Slips and Falls	Awareness induction	Med	Step overs to be installed	Low	Client advised	Outsta nding	OH&S REGULATIONS 3.6 AS/NZS 1657- 2013 3.1.4
66	Building: General Stores Location Reference: L38 Task: Access to the plant deck									
		Pipes installed over the walkway path	Trips, Slips and Falls	Awareness induction	Med	Step overs to be installed	Low	Client advised	Outsta nding	OH&S REGULATIONS 3.6 AS/NZS 1657- 2013 3.1.4

No	Photo of Hazard	Details of Hazard	Details of Risk	Existing/ Immediate Control Measure	Curre nt Risk Level	Proposed Permanent Solution	Resid ual Risk Asse ssme nt	Details of Action Taken	Status	Reference
67	Building: General Stores Location Reference: L38 Task: Access to the plant deck									
		Roof walkway not secured to roof	Trips, Slips and Falls	Awareness induction	Med	Roof walkway to be re-installed	Low	Client advised	Outsta nding	OH&S REGULATIONS 3.6
68	Building: General Stores Location Reference: L38 Task: Access to the plant deck									
		Variation in height between plant deck and roof is greater than required maximum	Trips, Slips and Falls	Awareness induction	Med	Handrail to be installed	Low	Client advised	Outsta nding	OH&S REGULATIONS 3.6 AS/NZS 1657- 2013 4.4

Safemaster Safety Products PH: (08) 6243 3111 Fax: (08) 9456 5014

No	Photo of Hazard	Details of Hazard	Details of Risk	Existing/ Immediate Control Measure	Curre nt Risk Level	Proposed Permanent Solution	Resid ual Risk Asse ssme nt	Details of Action Taken	Status	Reference
69	Building: General Stores Location Reference: L40 Task: Access to the roof									
		No height safety system installed	Trips, Slips and Falls	Awareness induction	High	Fall arrest anchors to be installed	Low	Client advised	Outsta nding	OH&S REGULATIONS 3.55
70	Building: General Stores Location Reference: L41 Task: Access to the roof									
		No height safety system installed	Trips, Slips and Falls	Awareness induction	High	Fall arrest anchors to be installed	Low	Client advised	Outsta nding	OH&S REGULATIONS 3.55

No	Photo of Hazard	Details of Hazard	Details of Risk	Existing/ Immediate Control Measure	Curre nt Risk Level	Proposed Permanent Solution	Resid ual Risk Asse ssme nt	Details of Action Taken	Status	Reference
71	Building: General Stores Location Reference: L42 Task: Access to the roof									
		Variation in height between roof is greater than required maximum	Trips, Slips and Falls	Awareness induction	Med	Access ladder including handrails to be installed	Low	Client advised	Outsta nding	OH&S REGULATIONS 3.7
										AS/NZS 1657- 2013 3.1.4
72	Building: General Stores Location Reference: L43 Task: Access to the roof									
		Variation in height between roof is greater than required maximum	Trips, Slips and Falls	Awareness induction	Med	Single step to be installed	Low	Client advised	Outsta nding	OH&S REGULATIONS 3.7 AS/NZS 1657- 2013 3.1.4

No	Photo of Hazard	Details of Hazard	Details of Risk	Existing/ Immediate Control Measure	Curre nt Risk Level	Proposed Permanent Solution	Resid ual Risk Asse ssme nt	Details of Action Taken	Status	Reference
73	Building: General Stores Location Reference: L43 Task: Access to the A/c units									
		No safe access to the A/c units	Trips, Slips and Falls	N/A	Low	Supply walkway to the A/c units	Low	Client advised	Outsta nding	-
74	Building: General Stores Location Reference: L45 Task: Restrict access to the roof									
		No height safety system installed	Trips, Slips and Falls	Restrict Access	High	"EWP Access Only" signs to be installed	Low	Client advised	Outsta nding	OH&S REGULATIONS 3.55 & 3.11

Safemaster Safety Products PH: (08) 6243 3111 Fax: (08) 9456 5014

No	Photo of Hazard	Details of Hazard	Details of Risk	Existing/ Immediate Control Measure	Curre nt Risk Level	Proposed Permanent Solution	Resid ual Risk Asse ssme nt	Details of Action Taken	Status	Reference
75	Building: General Stores Location Reference: L47 Task: Access to the roof									
		No height safety system installed	Trips, Slips and Falls	Awareness induction	High	Fall arrest anchors and Access ladder including handrails to be installed	Low	Client advised	Outsta nding	OH&S REGULATIONS 3.55 & 3.7 AS/NZS 1657- 2013 3.1.4
76	Building: General Stores Location Reference: L48 Task: Access to the A/c units									
		No safe access to the A/c units	Trips, Slips and Falls	N/A	Low	Supply walkway to the A/c units	Low	Client advised	Outsta nding	-

No	Photo of Hazard	Details of Hazard	Details of Risk	Existing/ Immediate Control Measure	Curre nt Risk Level	Proposed Permanent Solution	Resid ual Risk Asse ssme nt	Details of Action Taken	Status	Reference
77	Building: General Stores Location Reference: L49 Task: Restrict access to the roof									
		No height safety system installed	Trips, Slips and Falls	Restrict Access	High	"EWP Access Only" signs to be installed	Low	Client advised	Outsta nding	OH&S REGULATIONS 3.55 & 3.11
78	Building: General Stores Location Reference: L50 Task: Restrict access to the roof									
		No height safety system installed	Trips, Slips and Falls	Restrict Access	High	"EWP Access Only" signs to be installed	Low	Client advised	Outsta nding	OH&S REGULATIONS 3.55 & 3.11

Safemaster Safety Products PH: (08) 6243 3111 Fax: (08) 9456 5014

No	Photo of Hazard	Details of Hazard	Details of Risk	Existing/ Immediate Control Measure	Curre nt Risk Level	Proposed Permanent Solution	Resid ual Risk Asse ssme nt	Details of Action Taken	Status	Reference
79	Building: General Stores Location Reference: L51 Task: Access to the A/c units									
		No safe access to the A/c units	Trips, Slips and Falls	N/A	Low	Supply walkway to the A/c units	Low	Client advised	Outsta nding	-
80	Building: General Stores Location Reference: L52 Task: Access to the roof									
		Variation in height between roofs is greater than required maximum	Trips, Slips and Falls	Awareness induction	Med	Access ladder including handrails to be installed	Low	Client advised	Outsta nding	OH&S REGULATIONS 3.7 AS/NZS 1657- 2013 3.1.4

Safemaster Safety Products PH: (08) 6243 3111

Fax: (08) 9456 5014 EMAIL: inspections@safemaster.net.au

No	Photo of Hazard	Details of Hazard	Details of Risk	Existing/ Immediate Control Measure	Curre nt Risk Level	Proposed Permanent Solution	Resid ual Risk Asse ssme nt	Details of Action Taken	Status	Reference
81	Building: General Stores Location Reference: L53 Task: Access to the roof									
		No height safety system installed	Trips, Slips and Falls	Awareness induction	High	Fall arrest anchor to be installed	Low	Client advised	Outsta nding	OH&S REGULATIONS 3.55
82	Building: General Stores Location Reference: L54 Task: Access to the A/c units									
		No safe access to the A/c units	Trips, Slips and Falls	N/A	Low	Supply walkway to the A/c units	Low	Client advised	Outsta nding	-

Safemaster Safety Products PH: (08) 6243 3111 Fax: (08) 9456 5014

No	Photo of Hazard	Details of Hazard	Details of Risk	Existing/ Immediate Control Measure	Curre nt Risk Level	Proposed Permanent Solution	Resid ual Risk Asse ssme nt	Details of Action Taken	Status	Reference
83	Building: General Stores Location Reference: L55 Task: Access to the roof									
		Sharp edges on handrails	Hand Injury	Awareness induction	Med	Tek screws to be replaced with rivets	Low	Client advised	Outsta nding	OH&S REGULATIONS 3.6 AS/NZS 1657- 2013 5.6
84	Building: General Stores Location Reference: L56 & L57 Task: Restrict access to the roof									
		No height safety system installed	Trips, Slips and Falls	Restrict Access	High	"EWP Access Only" signs to be installed	Low	Client advised	Outsta nding	OH&S REGULATIONS 3.55 & 3.11

No	Photo of Hazard	Details of Hazard	Details of Risk	Existing/ Immediate Control Measure	Curre nt Risk Level	Proposed Permanent Solution	Resid ual Risk Asse ssme nt	Details of Action Taken	Status	Reference
85	Building: General Stores Location Reference: L58 Task: Access to the A/c units									
		No safe access to the A/c units	Trips, Slips and Falls	N/A	Low	Supply walkway to the A/c units	Low	Client advised	Outsta nding	-
86	Building: General Stores Location Reference: L59 Task: Access to the roof									
		Variation in height between roofs are greater than required maximum	Trips, Slips and Falls	Awareness induction	Med	Access ladder including handrails to be installed	Low	Client advised	Outsta nding	OH&S REGULATIONS 3.7 AS/NZS 1657- 2013 3.1.4

No	Photo of Hazard	Details of Hazard	Details of Risk	Existing/ Immediate Control Measure	Curre nt Risk Level	Proposed Permanent Solution	Resid ual Risk Asse ssme nt	Details of Action Taken	Status	Reference
87	Building: General Stores Location Reference: L60 Task: Access to the roof									
		No height safety system installed	Trips, Slips and Falls	Awareness induction	High	Access step over and Fall arrest anchors to be installed	Low	Client advised	Outsta nding	OH&S REGULATIONS 3.55 & 3.7 AS/NZS 1657- 2013 3.1.4
88	Building: General Stores Location Reference: L61 Task: Access to the roof									
		Sharp edges on handrails	Hand Injury	Awareness induction	Med	Tek screws to be replaced rivets	Low	Client advised	Outsta nding	OH&S REGULATIONS 3.6 AS/NZS 1657- 2013 5.6

No	Photo of Hazard	Details of Hazard	Details of Risk	Existing/ Immediate Control Measure	Curre nt Risk Level	Proposed Permanent Solution	Resid ual Risk Asse ssme nt	Details of Action Taken	Status	Reference
89	Building: General Stores Location Reference: L62 Task: Access to the roof									
		No safe access to the roof	Trips, Slips and Falls	Awareness induction	Med	Access step to be installed	Low	Client advised	Outsta nding	OH&S REGULATIONS 3.7 AS/NZS 1657- 2013 3.1.4
90	Building: General Stores Location Reference: L63 Task: Access to the A/c unit									
		No safe access to the A/c unit	Trips, Slips and Falls	N/A	Low	Supply walkway to the A/c unit	Low	Client advised	Outsta nding	-

No	Photo of Hazard	Details of Hazard	Details of Risk	Existing/ Immediate Control Measure	Curre nt Risk Level	Proposed Permanent Solution	Resid ual Risk Asse ssme nt	Details of Action Taken	Status	Reference
91	Building: General Stores Location Reference: L64 Task: Access to the A/c unit									
		No safe access to the A/c unit	Trips, Slips and Falls	N/A	Low	Supply walkway to the A/c unit	Low	Client advised	Outsta nding	-
92	Building: General Stores Location Reference: L65 Task: Access to the roof									
		Bottom rung height is less than required minimum	Trips, Slips and Falls	Awareness induction	Med	Aluminium ladder support platforms to be installed	Low	Client advised	Outsta nding	OH&S REGULATIONS 3.7 AS/NZS 1657- 2013 7.4.3.4

Safemaster Safety Products PH: (08) 6243 3111 Fax: (08) 9456 5014

No	Photo of Hazard	Details of Hazard	Details of Risk	Existing/ Immediate Control Measure	Curre nt Risk Level	Proposed Permanent Solution	Resid ual Risk Asse ssme nt	Details of Action Taken	Status	Reference
93	Building: General Stores Location Reference: L66 Task: Access to the roof									
		No safe access to the A/c units	Trips, Slips and Falls	N/A	Low	Supply walkway to the A/c units	Low	Client advised	Outsta nding	-
94	Building: General Stores Location Reference: L67 Task: Access to the roof									
		No height safety system installed	Trips, Slips and Falls	Awareness induction	High	Handrails to be installed	Low	Client advised	Outsta nding	OH&S REGULATIONS 3.55

No	Photo of Hazard	Details of Hazard	Details of Risk	Existing/ Immediate Control Measure	Curre nt Risk Level	Proposed Permanent Solution	Resid ual Risk Asse ssme nt	Details of Action Taken	Status	Reference
95	Building: Woolworths Location Reference: L68 Task: Restrict access to the roof									
		No height safety system installed (No serviceable items on roof)	Trips, Slips and Falls	Restrict access	High	"EWP Access Only" signs to be installed	Low	Client advised	Outsta nding	OH&S REGULATIONS 3.55 & 3.11
96	Building: Woolworths Location Reference: L69 Task: Restrict access to the roof									
		No height safety system installed (No serviceable items on roof)	Trips, Slips and Falls	Restrict access	High	"EWP Access Only" signs to be installed	Low	Client advised	Outsta nding	OH&S REGULATIONS 3.55 & 3.11

Safemaster Safety Products PH: (08) 6243 3111 Fax: (08) 9456 5014

No	Photo of Hazard	Details of Hazard	Details of Risk	Existing/ Immediate Control Measure	Curre nt Risk Level	Proposed Permanent Solution	Resid ual Risk Asse ssme nt	Details of Action Taken	Status	Reference
97	Building: Woolworths Location Reference: L70 Task: Access to the roof									
		No height safety system installed	Trips, Slips and Falls	Awareness induction	High	Fall arrest anchors to be installed	Low	Client advised	Outsta nding	OH&S REGULATIONS 3.55
98	Building: Woolworths Location Reference: L71 Task: Access to the A/c units									
		No safe access to the A/c units	Trips, Slips and Falls	N/A	Low	Supply walkway to the A/c units	Low	Client advised	Outsta nding	-

No	Photo of Hazard	Details of Hazard	Details of Risk	Existing/ Immediate Control Measure	Curre nt Risk Level	Proposed Permanent Solution	Resid ual Risk Asse ssme nt	Details of Action Taken	Status	Reference
99	Building: Woolworths Location Reference: L73 Task: Access to the A/c units									
		No safe access to the A/c units	Trips, Slips and Falls	N/A	Low	Supply walkway to the A/c units	Low	Client advised	Outsta nding	-
10 0	Building: Woolworths Location Reference: L74 Task: Access to the roof									
		No height safety system installed	Trips, Slips and Falls	Awareness induction	High	Fall arrest anchor to be installed	Low	Client advised	Outsta nding	OH&S REGULATIONS 3.55

No	Photo of Hazard	Details of Hazard	Details of Risk	Existing/ Immediate Control Measure	Curre nt Risk Level	Proposed Permanent Solution	Resid ual Risk Asse ssme nt	Details of Action Taken	Status	Reference
101	Building: Woolworths Location Reference: L75 Task: Access to the A/c units									
		No safe access to the A/c units	Trips, Slips and Falls	N/A	Low	Supply walkway to the A/c units	Low	Client advised	Outsta nding	-
102	Building: Woolworths Location Reference: L76 Task: Access to the roof									
		No height safety system installed	Trips, Slips and Falls	Awareness induction	High	Fall arrest anchors to be installed	Low	Client advised	Outsta nding	OH&S REGULATIONS 3.55

No	Photo of Hazard	Details of Hazard	Details of Risk	Existing/ Immediate Control Measure	Curre nt Risk Level	Proposed Permanent Solution	Resid ual Risk Asse ssme nt	Details of Action Taken	Status	Reference
103	Building: Woolworths Location Reference: L77 Task: Access to the plant deck									
		Bottom rung height is less than required minimum	Trips, Slips and Falls	Awareness induction	Med	Ladder support platform to be installed	Low	Client advised	Outsta nding	OH&S REGULATIONS 3.7 AS/NZS 1657- 2013 7.4.3.4
10 4	Building: Woolworths Location Reference: L78 Task: Access to the plant deck									
		Variation in height between plant deck and unit is greater than required maximum	Trips, Slips and Falls	Awareness induction	Med	Midrail to be installed	Low	Client advised	Outsta nding	OH&S REGULATIONS 3.6 AS/NZS 1657- 2013 4.4

No	Photo of Hazard	Details of Hazard	Details of Risk	Existing/ Immediate Control Measure	Curre nt Risk Level	Proposed Permanent Solution	Resid ual Risk Asse ssme nt	Details of Action Taken	Status	Reference
105	Building: Woolworths Location Reference: L79 Task: Access to the roof									
		No height safety system installed	Trips, Slips and Falls	Awareness induction	High	Fall arrest anchors and Access ladder including handrails to be installed	Low	Client advised	Outsta nding	OH&S REGULATIONS 3.55 & 3.7 AS/NZS 1657- 2013 3.1.4
10 6	Building: Woolworths Location Reference: L80 Task: Access to the roof									
		Fall arrest static line is missing	Trips, Slips and Falls	Awareness induction	Med	Fall arrest static line to be installed	Low	Client advised	Outsta nding	OH&S REGULATIONS 3.7 AS/NZS 1657- 2013 APPENDIX H

No	Photo of Hazard	Details of Hazard	Details of Risk	Existing/ Immediate Control Measure	Curre nt Risk Level	Proposed Permanent Solution	Resid ual Risk Asse ssme nt	Details of Action Taken	Status	Reference
107	Building: Woolworths Location Reference: L80 Task: Access to the roof									
		Headroom is less than required minimum and Toe board is missing at landing	Trips, Slips and Falls	Awareness induction	Med	"Low Headroom" sign and Toe board to be installed	Low	Client advised	Outsta nding	OH&S REGULATIONS 3.7 AS/NZS 1657- 2013 3.1.5 & 4.6
108	Building: General Stores Location Reference: L81 Task: Restrict access to the roof									
	Austrie Strin	No height safety system installed	Trips, Slips and Falls	Restrict Access	High	"EWP Access Only" signs to be installed	Low	Client advised	Outsta nding	OH&S REGULATIONS 3.55 & 3.11

No	Photo of Hazard	Details of Hazard	Details of Risk	Existing/ Immediate Control Measure	Curre nt Risk Level	Proposed Permanent Solution	Resid ual Risk Asse ssme nt	Details of Action Taken	Status	Reference
10 9	Building: General Stores Location Reference: <mark>82</mark> Task: Restrict access to the roof									
		No height safety system installed	Trips, Slips and Falls	Restrict Access	High	"EWP Access Only" signs to be installed	Low	Client advised	Outsta nding	OH&S REGULATIONS 3.55 & 3.11
110	Building: General Stores Location Reference: <mark>L83</mark> Task: Restrict access to the roof									
	Aussie	No height safety system installed	Trips, Slips and Falls	Restrict Access	High	"EWP Access Only" signs to be installed	Low	Client advised	Outsta nding	OH&S REGULATIONS 3.55 & 3.11

No	Photo of Hazard	Details of Hazard	Details of Risk	Existing/ Immediate Control Measure	Curre nt Risk Level	Proposed Permanent Solution	Resid ual Risk Asse ssme nt	Details of Action Taken	Status	Reference
111	Building: General Stores Location Reference: L84 Task: Access to the roof									
		No slip resistance on rung caps, Mid rest platform is missing and bottom rung height is less than required minimum	Trips, Slips and Falls	Awareness induction	Med	Existing ladder to be removed and New ladder to be installed	Low	Client advised	Outsta nding	OH&S REGULATIONS 3.7 AS/NZS 1657- 2013 3.1.4
112	Building: General Stores Location Reference: L84 Task: Access to the A/c unit									
		No safe access to the A/c unit	Trips, Slips and Falls	N/A	Low	Supply walkway to the A/c unit	Low	Client advised	Outsta nding	-

No	Photo of Hazard	Details of Hazard	Details of Risk	Existing/ Immediate Control Measure	Curre nt Risk Level	Proposed Permanent Solution	Resid ual Risk Asse ssme nt	Details of Action Taken	Status	Reference
113	Building: General Stores Location Reference: L85 Task: Access to the A/c unit									
		Steel beam installed over the walkway path and no safe access to the A/c unit	Trips, Slips and Falls	Awareness induction	Med	Step over and walkway to be installed	Low	Client advised	Outsta nding	OH&S REGULATIONS 3.7 AS/NZS 1657- 2013 3.1.4
114	Building: General Stores Location Reference: L86 Task: Access to the A/c unit									
		No safe access to the A/c unit	Trips, Slips and Falls	N/A	Low	Supply walkway to the A/c unit	Low	Client advised	Outsta nding	-

No	Photo of Hazard	Details of Hazard	Details of Risk	Existing/ Immediate Control Measure	Curre nt Risk Level	Proposed Permanent Solution	Resid ual Risk Asse ssme nt	Details of Action Taken	Status	Reference
115	Building: General Stores Location Reference: L87 Task: Access to the roof									
		No height safety system installed	Trips, Slips and Falls	Awareness induction	High	Fall arrest anchors to be installed	Low	Client advised	Outsta nding	OH&S REGULATIONS 3.55
116	Building: General Stores Location Reference: L88 Task: Access to the roof									
	CONTROL OF THE PARTY OF THE PAR	No height safety system installed	Trips, Slips and Falls	Awareness induction	High	Fall arrest anchors, Ladder access bracket, Anchor strop and Signage to be installed	Low	Client advised	Outsta nding	OH&S REGULATIONS 3.55

No	Photo of Hazard	Details of Hazard	Details of Risk	Existing/ Immediate Control Measure	Curre nt Risk Level	Proposed Permanent Solution	Resid ual Risk Asse ssme nt	Details of Action Taken	Status	Reference
117	Building: General Stores Location Reference: L89 Task: Access to the plant deck									
		Variation in height between roof and plant deck is greater than required maximum	Trips, Slips and Falls	Awareness induction	Med	Guardrail around plant deck and Access step to be installed	Low	Client advised	Outsta nding	OH&S REGULATIONS 3.6 AS/NZS 1657- 2013 4.4
118	Building: General Stores Location Reference:90 Task: Access to the roof									
		Variation in height between roofs are greater than required maximum	Trips, Slips and Falls	Awareness induction	Med	Access ladder including handrails to be installed	Low	Client advised	Outsta nding	OH&S REGULATIONS 3.7 AS/NZS 1657- 2013 3.1.4

No	Photo of Hazard	Details of Hazard	Details of Risk	Existing/ Immediate Control Measure	Curre nt Risk Level	Proposed Permanent Solution	Resid ual Risk Asse ssme nt	Details of Action Taken	Status	Reference
119	Building: General Stores Location Reference: L91 & 92 Task: Restrict access to the roof									
	THE PARTY PARTY	No height safety system installed (No serviceable items)	Trips, Slips and Falls	Awareness induction	High	"EWP Access only" signs to be installed	Low	Client advised	Outsta nding	OH&S REGULATIONS 3.55 & 3.11
120	Building: General Stores Location Reference: L93 Task: Access to the roof									
	Ray White c	Non-complaint ladder	Trips, Slips and Falls	Awareness induction	High	Existing ladder to be removed and New ladder including handrails to be installed	Low	Client advised	Outsta nding	OH&S REGULATIONS 3.7 AS/NZS 1657- 2013 3.1.3 & 7.3.6

No	Photo of Hazard	Details of Hazard	Details of Risk	Existing/ Immediate Control Measure	Curre nt Risk Level	Proposed Permanent Solution	Resid ual Risk Asse ssme nt	Details of Action Taken	Status	Reference
121	Building: General Stores Location Reference: L93 Task: Access to the A/c units									
		Roof walkway not secured to roof	Trips, Slips and Falls	Awareness induction	Med	Roof walkway to be secured to roof	Low	Client advised	Outsta nding	OH&S REGULATIONS 3.6
122	Building: General Stores Location Reference: L94 Task: Access to the A/c units									
		No safe access to the A/c units	Trips, Slips and Falls	N/A	Low	Supply walkway to the A/c units	Low	Client advised	Outsta nding	-

No	Photo of Hazard	Details of Hazard	Details of Risk	Existing/ Immediate Control Measure	Curre nt Risk Level	Proposed Permanent Solution	Resid ual Risk Asse ssme nt	Details of Action Taken	Status	Reference
123	Building: General Stores Location Reference: L95 Task: Access to the A/c units									
		No safe access to the A/c units	Trips, Slips and Falls	N/A	Low	Supply walkway to the A/c units	Low	Client advised	Outsta nding	-
124	Building: General Stores Location Reference: L95 Task: Access to the A/c units									
		Roof walkway not secured to roof	Trips, Slips and Falls	Awareness induction	Med	Roof walkway to be secured to roof	Low	Client advised	Outsta nding	OH&S REGULATIONS 3.6

Safemaster Safety Products PH: (08) 6243 3111 Fax: (08) 9456 5014

No	Photo of Hazard	Details of Hazard	Details of Risk	Existing/ Immediate Control Measure	Curre nt Risk Level	Proposed Permanent Solution	Resid ual Risk Asse ssme nt	Details of Action Taken	Status	Reference
125	Building: General Stores Location Reference: L96 Task: Restrict access to the roof									
	jets —	No height safety system installed	Trips, Slips and Falls	Restrict Access	High	"EWP Access Only" signs to be installed	Low	Client advised	Outsta nding	OH&S REGULATIONS 3.55 & 3.11
126	Building: General Stores Location Reference: <mark>L97</mark> Task: Restrict access to the roof									
		No height safety system installed	Trips, Slips and Falls	Restrict Access	High	"EWP Access Only" signs to be installed	Low	Client advised	Outsta nding	OH&S REGULATIONS 3.55 & 3.11

Safemaster Safety Products PH: (08) 6243 3111

Fax: (08) 9456 5014 EMAIL: inspections@safemaster.net.au

No	Photo of Hazard	Details of Hazard	Details of Risk	Existing/ Immediate Control Measure	Curre nt Risk Level	Proposed Permanent Solution	Resid ual Risk Asse ssme nt	Details of Action Taken	Status	Reference
127	Building: General Stores Location Reference: L98 Task: Access to the roof									
-	Rey Wilson	No height safety system installed	Trips, Slips and Falls	Awareness induction	High	Fall arrest anchors, Anchor strops, Ladder access brackets and Signs to be installed	Low	Client advised	Outsta nding	OH&S REGULATIONS 3.55

Fax: (08) 9456 5014

EMAIL: inspections@safemaster.net.au

CERTIFICATE OF COMPLIANCE INSPECTION LOG RECORD - INSTALLED SYSTEMS

11-33 Catalano Road, Canning Vale 6155 CALL US: (08) 6243 3111 EMAIL: inspections@safemaster.net.au

Client: Vicinity Centres

Job Ref: SM 12182-TaigumSquare

Site: Taigum Square

Item No	Equipment Type& Description	Manufacturer/ Installer	Location	Commission Date	Insp Date	Next Insp Date	Complying Standards	Status	Comments
1	Low Pro Anchor Point	Unknown	L23	Unknown	29/04/2017	29/04/2018	AS1891.4:2009	Pass	
2	Low Pro Anchor Point	Unknown	L23	Unknown	29/04/2017	29/04/2018	AS1891.4:2009	Pass	
3	Access Ladder (Galv)	Unknown	L1	Unknown	29/04/2017	29/04/2018	AS/NZS 1657-2013	Fail	
4	Access Ladder (AI)	Unknown	L2	Unknown	29/04/2017	29/04/2018	AS/NZS 1657-2013	Pass	
5	Access Ladder (AI)	Unknown	L2	Unknown	29/04/2017	29/04/2018	AS/NZS 1657-2013	Pass	
6	Guardrail (Galv)	Unknown	L2	Unknown	29/04/2017	29/04/2018	AS/NZS 1657-2013	Pass	
7	Access Ladder (Galv)	Unknown	L3	Unknown	29/04/2017	29/04/2018	AS/NZS 1657-2013	Fail	
8	Guardrail (AI)	Unknown	L3	Unknown	29/04/2017	29/04/2018	AS/NZS 1657-2013	Pass	
9	Access Ladder (Galv)	Unknown	L13	Unknown	29/04/2017	29/04/2018	AS/NZS 1657-2013	Fail	
10	Access Ladder (Galv)	Unknown	L16	Unknown	29/04/2017	29/04/2018	AS/NZS 1657-2013	Fail	
11	Guardrail (Al)	Unknown	L25	Unknown	29/04/2017	29/04/2018	AS/NZS 1657-2013	Pass	
12	Access Ladder (Galv)	Unknown	L27	Unknown	29/04/2017	29/04/2018	AS/NZS 1657-2013	Fail	

All inspections are conducted in accordance with current legislation. Equipment status is deemed at the time of inspection. Maintenance and use of the equipment must be conducted in accordance with the manufacturers and legislative requirements after inspection. Removing the installation sign/tag 'Void Warranty' for the system.

CERTIFICATE OF COMPLIANCE INSPECTION LOG RECORD - INSTALLED SYSTEMS

1-33 Catalano Road, Canning Vale 6155 CALL US: (08) 6243 311 EMAIL: inspections@safemaster pet au

Client: Vicinity Centres

Job Ref: SM 12182-TaigumSquare

Site: Taigum Square

Item No	Equipment Type& Description	Manufacturer/ Installer	Location	Commission Date	Insp Date	Next Insp Date	Complying Standards	Status	Comments
13	Guardrail (Galv)	Unknown	L27	Unknown	29/04/2017	29/04/2018	AS/NZS 1657-2013	Pass	
14	Access Ladder (Galv)	Unknown	L29	Unknown	29/04/2017	29/04/2018	AS/NZS 1657-2013	Fail	
15	Guardrail (Al)	Unknown	L29	Unknown	29/04/2017	29/04/2018	AS/NZS 1657-2013	Fail	
16	Access Ladder (Galv)	Unknown	L32	Unknown	29/04/2017	29/04/2018	AS/NZS 1657-2013	Fail	
17	Guardrail (Al)	Unknown	L32	Unknown	29/04/2017	29/04/2018	AS/NZS 1657-2013	Fail	
18	Access Ladder (Galv)	Unknown	L36	Unknown	29/04/2017	29/04/2018	AS/NZS 1657-2013	Fail	
19	Guardrail (Al)	Unknown	L36	Unknown	29/04/2017	29/04/2018	AS/NZS 1657-2013	Fail	
20	Access Ladder (Galv)	Unknown	L38	Unknown	29/04/2017	29/04/2018	AS/NZS 1657-2013	Fail	
21	Guardrail (Al)	Unknown	L38	Unknown	29/04/2017	29/04/2018	AS/NZS 1657-2013	Fail	
22	Guardrail (Al)	Unknown	L39	Unknown	29/04/2017	29/04/2018	AS/NZS 1657-2013	Pass	
23	Guardrail (Al)	Unknown	L44	Unknown	29/04/2017	29/04/2018	AS/NZS 1657-2013	Pass	
24	Guardrail (Al)	Unknown	L46	Unknown	29/04/2017	29/04/2018	AS/NZS 1657-2013	Pass	

All inspections are conducted in accordance with current legislation. Equipment status is deemed at the time of inspection. Maintenance and use of the equipment must be conducted in accordance with the manufacturers and legislative requirements after inspection. Removing the installation sign/tag 'Void Warranty' for the system.

CERTIFICATE OF COMPLIANCE INSPECTION LOG RECORD - INSTALLED SYSTEMS

1-33 Catalano Road, Canning Vale 6155 CALL US: (08) 6243 311 EMAIL: inspections@safemaster pet au

Client: Vicinity Centres

Job Ref: SM 12182-TaigumSquare

Site: Taigum Square

Item No	Equipment Type& Description	Manufacturer/ Installer	Location	Commission Date	Insp Date	Next Insp Date	Complying Standards	Status	Comments
25	Guardrail (Al)	Unknown	L55	Unknown	29/04/2017	29/04/2018	AS/NZS 1657-2013	Pass	
26	Access Ladder (AI)	Unknown	L65	Unknown	29/04/2017	29/04/2018	AS/NZS 1657-2013	Fail	
27	Guardrail (Al)	Unknown	L72	Unknown	29/04/2017	29/04/2018	AS/NZS 1657-2013	Pass	
28	Access Ladder (AI)	Unknown	L77	Unknown	29/04/2017	29/04/2018	AS/NZS 1657-2013	Fail	
29	Access Ladder (AI)	Unknown	L80	Unknown	29/04/2017	29/04/2018	AS/NZS 1657-2013	Fail	
30	Access Ladder (AI)	Unknown	L84	Unknown	29/04/2017	29/04/2018	AS/NZS 1657-2013	Fail	
31	Access Ladder (AI)	Unknown	L93	Unknown	29/04/2017	29/04/2018	AS/NZS 1657-2013	Fail	

AUTHORISED BY: JAMES TOWNSEND


legislative requirements after inspection. Removing the installation sign/tag 'Void Warranty' for the system.

DATE: 29/05/2017

SIGNATURE

All inspections are conducted in accordance with current legislation. Equipment status is deemed at the time of inspection. Maintenance and use of the equipment must be conducted in accordance with the manufacturers and

50-



3.1 DEFINITIONS

Anchorage	A secure point of attachment on a rigid structure for attachment of a working line, safety line, fall arrest device or other elements of a rigging system. Anchors must be capable of withstanding a load of 22kN in the direction of load without failing
Body Containment Device	A device designed to contain the body of a worker and to distribute forces resulting from an arrested fall to minimise the injury. They consist of a full body harness together with associated components such as lanyard and personal energy absorber. Alternatively, body containment devices may be used to restrain individuals from falling where use is solely restricted to fall-restraint
Competent person	A person who has, through a combination of training, education and experience, acquired knowledge and skills enabling that person to correctly perform a specified task. Ref: AS1891 Section 2.2.11
Connector	A device used to couple (connect) components of a personal fall protection system or positioning device system. The connector may be an independent component (such as a karabiner) or an integral component (such as buckle or D-ring sewn into a garment) of the system. P.P.E. Connectors must be drop forged or made of equivalent materials; they must have a corrosion-resistant finish and all surfaces and edges must be smooth to prevent damage to other parts of the system
Contractor	For the purposes of this document, a contractor includes any and all sub- contractors and employees of the main contractor and as defined in the Workplace Health & Safety Act (2011) and Regulations (2011)
Free-fall/Fall Arrest	A fall or the arrest of a fall, where the fall distance before the fall-arrest system begins to take any loading is in excess of 600mm either vertically or on a slope on which it is not possible to walk without the assistance of a handrail or handline
Limited Free- Fall/Limited Fall- Arrest	A fall or the arrest of a fall, occurring under the Free-Fall/Fall Arrest conditions previously described, except that under reasonable foreseeable conditions the fall distance shall not exceed 600mm
Restrained Fall/Restrained Fall Arrest	A fall or the arrest of a fall, where the person suffering the fall is partially restrained by a device such as a pole strap, or is sliding down a slope on which it is not possible to walk without the assistance of a handrail or handline
Roof	The exterior top surface of a building
Type 1 rope grab fall arrester	A fall arrest device which travels along an anchorage line and when loaded, locks to the line
Type 2 fall arrest device	A fall arrest device from which a spring-loaded anchorage line pays out, and which locks when loaded and releases when the load is removed
WHS	Workplace Health & Safety Act (2011) and Regulations (2011)

 ${\sf EMAIL: inspections@safemaster.net.au}$

3.2 AUSTRALIAN STANDARD REFERENCES

AS 1657:2013

3.1.4 Change in level

Where the level of a walkway above an adjacent walkway or floor is 300 mm or less, access from one level to the other may be gained without the provision of an intermediate step.

Where the change of level is greater than 300 mm but does not exceed 450 mm, a minimum of one intermediate step shall be provided. Access between adjacent levels where the difference exceeds 450 mm shall be in accordance with the requirements of Section 7 or by means of a sloping walkway complying with Section 5.

3.2 MATERIALS

3.2.3.4Grating and expanded metal

For grating and expanded metal flooring, the smallest dimension of any opening shall not exceed 45 mm and the area of any opening shall not exceed 5000 mm2. Any gap between adjacent made-up sections of grated floor shall not exceed 10 mm. The gap may be of any length.

Where straightedge bars are not fitted, the size of any opening at the joint between adjacent panels shall not exceed the requirements for openings in the grating, as given in Figure 3.1.

NOTE: For trafficable areas below a platform or landing, see Clause 4.5.

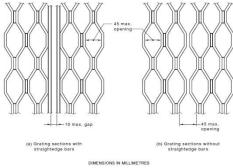


FIGURE 3.1 CLEARANCES BETWEEN ADJOINING PANELS OF GRATING

4.4 GUARDRAILING

Guardrailing complying with Section 6 shall be installed on exposed sides of platforms and landings except for the following:

- (a) At the points of access from a stairway or ladder.
- (b) Where there is a permanent structure not more than 100 mm from the edge of the platform or landing capable of providing at least the equivalent protection to guardrailing.
- (c) On the sides and edges of a platform, the level of which is not greater than 300 mm above that of an adjacent platform or floor, provided—
 - (i) the smallest dimension of the upper platform is not less than 1200 mm; and
 - (ii) the distance from any edges of the unprotected upper platform to the protection on the edge of the lower platform is not less than 1000 mm.

Where it is not possible to apply the requirement of Item (c)(ii) above, the minimum height of the protection at the edge of the lower platform shall be increased by 300 mm.

The unprotected edges of such platforms shall be marked so that they are clearly visible in their surroundings.

NOTE: Figure 4.1 illustrates guardrail details in relation to platform configurations

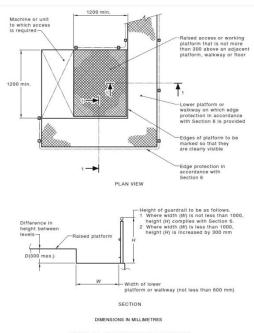


FIGURE 4.1 GUARDRAILS ON PLATFORMS

4.6 TOEBOARD

Where an object could fall from a platform or landing onto an area to which access by persons is available, a toeboard complying with Clause 6.1.2 shall be provided.

NOTE: This requirement need not apply where there is a permanent structure within 10 mm of the edge of the platform or landing.

7.4.3.4 Variation of bottom rung/tread spacing

The distance between the bottom rung/tread and the bottom landing shall be not less than 90% and not greater than 100% of the rung/tread spacing (see Figure 7.5).

NOTES:

- 1 This distance should be measured at the ladder centre-line where the landing has a cross-slope (see Figure 7.5).
- 2 Where possible, the distance between the landing and the first rung/tread should be equal to the rung/tread spacing.

C7.4.3.4The allowable variations given in this Clause and the rung/tread spacing tolerances referred to elsewhere in this Standard are not equivalent; the tolerance is a manufacturing allowance and is not intended to be cumulative. The allowable variation is a dimension that may be varied intentionally by the design.

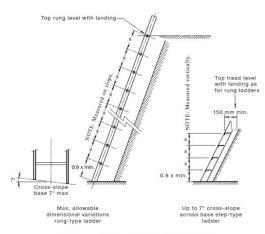


FIGURE 7.5 VARIATION OF RUNG/TREAD SPACING

7.4.8.4Ladder landing

The angle of the slope of the top landing shall not exceed 3° in any direction. NOTE: For the cross-slope of bottom landings, see Clause 7.4.3.5.

The foot of the ladder shall rest on, or terminate above, the landing. NOTE: For the required dimensions of landings, see Clause 7.3.6.

Where the ladder provides access to a landing, the landing shall be level with the top rung. The landing shall extend to the top rung, or there shall be a gap of not less than 50 mm and not greater than 100 mm between the top rung and the landing. NOTE: See Figure 7.11(a).

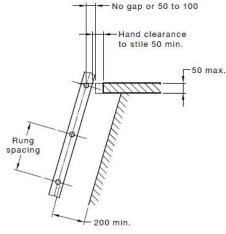
Ladder landings shall extend forward to at least the projected line of the rear of the stile. NOTE: See Figure 7.11(b).

7.4.8.5 Handrails

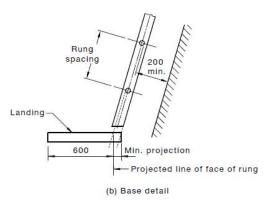
Handrails mounted on stile extensions and projecting towards the user shall not be used (see Note 1). Handrails mounted on stile extensions and projecting away from the user may be used as an aid to access.

NOTES:

- 1 This requirement is to discourage users from moving their centre of gravity further away from the rungs by gripping the handrails.
- 2 Guidance on handrails projecting from stile extensions is given in Appendix I.



(a) Top rung level with landing



DIMENSIONS IN MILLIMETRES

FIGURE 7.11 TYPICAL GAP BETWEEN LANDING AND LADDER

Taigum Square, QLD 4018

OH&S REGULATIONS 1996

3.7. Access to and egress from workplace, duties of employer etc. as to

A person who, at a workplace, is an employer, the main contractor, a self-employed person or a person having control of access to the workplace must, where practicable, ensure that the means of access to and egress from the workplace-

- a. enable persons to move safely to and from the workplace; and
- b. are at all times kept free of obstructions.

Penalty: the regulation 1.16 penalty.

3.11. Warning signs

Without limiting any other requirement of these regulations for the display of signs, if, in an area of a workplace there is a hazard which may not be readily apparent to a person working in or entering the area then a person who, at the workplace, is an employer, the main contractor, a person having control of the workplace or a person having control of access to the workplace must ensure that-

- a. a sign relevant to each hazard is displayed to persons in or entering the area; and
- b. the sign complies, and is used in accordance, with AS 1319.

Penalty: the regulation 1.16 penalty.

3.55. Edge protection

- A person who at a workplace, is an employer, the main contractor, a self-employed person or a
 person having control of the workplace must ensure that edge protection that complies with
 subregulation (5) is provided and kept in place whenever there is a risk that a person could fall 2 or
 more metres from the edge of
 - a. a scaffold, fixed stair, landing or suspended slab at the workplace; or
 - b. formwork or falsework at the workplace.

Penalty: the regulation 1.16 penalty.

- 2. A person who, at a workplace, is an employer, the main contractor, a self-employed person or a person having control of the workplace must ensure that either
 - a. edge protection that complies with subregulation (5) is provided and kept in place whenever there is a risk that a person could fall 3 or more metres from an edge at the workplace other than an edge referred to in subregulation (1); or
 - b. a fall injury prevention system is provided andin operation whenever there is a risk that a person could fall 3 or more metres from an edge at the workplace other than an edge referred to in subregulation (1).

Penalty: the regulation 1.16 penalty.

3. When a fall injury prevention system that is designed to be attached to a person is provided in accordance with subregulation (2)(b), a person who is at risk of falling from the structure must use the system.

Penalty: the regulation 1.15 penalty.

- 4. When a fall injury prevention system that is not designed to be attached to a person is provided in accordance with subregulation (2)(b), a person who is at risk of falling from the structure must ensure, before the person ascends the structure, that the system is in operation. Penalty: the regulation 1.15 penalty.
- 5. Edge protection must have
 - a. a top rail
 - i. positioned not less than 900 mm and not more than 1100 mm above the working surface; and ii. that is capable of withstanding a force of 0.55 kN applied to any point of the guard rail system; and
 - b. either
 - i. a mid rail and a toe board; or
 - ii. a toe board and amesh panel that comprises wire that is not less than 3 mm in diameter and apertures not greater than 75 mm \times 50 mm and that fills the space between the top rail and the toe board.

3.57. Brittle or fragile roofing, duties of employer etc. as to work on

- 1. A person who, at a workplace, is an employer, the main contractor, a self-employed person or a person having control of the workplace must ensure that if a person is required to work on or from a roof at the workplace where brittle or fragile material forms the whole or any part of the roof then-
 - a. the person to work on or from the roof is informed that the roof is wholly or in part brittle or fragile, as is relevant to the case; and
 - b. the person to work on or from the roof is provided with a safe working platform and safe access way: and

Taigum Square, QLD 4018

- c. the person to work on or from the roof is trained and instructed on
 - i. the precautions to be taken; and
 - ii. how and where to access the roof; and
 - iii. how and where togain access to the working platform or access way referred to in paragraph (b); and
- d. to the extent practicable, a warning notice bearing the words "DANGER FRAGILE ROOFING USE WORKING PLATFORM" is placed at eachplace where a person who is to work on or from the roof is to access the roof.

Penalty: the regulation 1.16 penalty.

- 2. Without limiting regulation 3.1, if at a workplace brittle or fragile material forms the whole or part of a roof that is to be removed, a person who, at the workplace, is an employer, the main contractor, a self-employed person or a person having control of the workplace must before the roof is removed
 - a. identify which areas of the roof are made of abrittle or fragile material; and
- b. assess the stability of the structure that supports the roof and the soundness of the roof. Penalty: the regulation 1.16 penalty.
- 3. A person who, at a workplace, is an employer, the main contractor, a self-employed person or a person having control of the workplace must ensure, if a person is required to work on or from a roof at the workplace where brittle or fragile material forms the whole or any part of the roof and there is a risk that that person might fall through the roof, and if there is no other practicable means of preventing the person falling through the roof, that
 - a. non-corrosive safety mesh that is capable of preventing a person falling through the roof is securely fixed directly over the top of, or directly underneath, the brittle or fragile areas; or
- b. barriers are securely fixed and adequately maintained around the brittle or fragile areas. Penalty: the regulation 1.16 penalty.
- 4. A person must not remove a notice referred to in subregulation (1) without the authority of the person who caused the notice to be placed.

Penalty for a person who commits the offence as an employee: the regulation 1.15 penalty. Penalty in any other case: the regulation 1.16 penalty.

3.3 SAFE WORK PROCEDURE

1. OBJECTIVE

Building management shall maintain documented procedures for identifying, evaluating and controlling hazards due to persons engaged in Industrial Roof Access.

2. SCOPE

This procedure shall apply to all building employees, contractors, and employees of contractors. It should be read in conjunction with the following references.

3. GENERAL REQUIREMENTS

All persons required to work at height shall first be authorised by a person with appropriate responsibility.

4. WORK PLANNING

- Work Location, Timing and Purpose
 The location and purpose of any proposed work at height shall be identified and an appropriate risk assessment performed, including an assessment of environmental conditions.
- Overhead Work

Where there is any possibility that an object or person may fall to where a person may be located below, appropriate measures shall be taken to control the risk, (e.g. all hand tools secured by lanyard, exclusion zones below etc).

- · Provision for Rescue
 - All work at height that involves a risk that a person may fall or suffer other trauma shall include an assessment of the method of rescue in the event of an incident occurring, and must therefore be performed by a minimum of two people.
- Training and Supervision
 - Appropriate induction, supervision, instruction and training shall be provided for any employee accessing a roof area or working at height. In particular, adequate supervision and control measures that minimise the risk of misuse of the system shall be put in place.
- Roof Access/Egress
 - Any employee required to work on the roof shall only gain access by use of the permanent access ladders as marked on the Roof map.

5. ROOF WORK

Workers exposed to falls during roof work or window maintenance shall be protected by one of the following means of fall-prevention, which appear in general order of preference:

- Edge Protection
- Scaffold
- · Elevated Work Platforms
- Fall-Restraint System / Rope Suspension System

Roof Safety Report for

Taigum Square, QLD 4018

Workers shall select the most appropriate method of fall prevention, such that a total restraint system is always used as a minimum. Such a system may require use of secondary or diversion anchorages and the use of drop lines, rope-grab devices and roping techniques to avoid pendulum or swing-back effects.

At no time shall a worker place himself/herself in a location which exposes him/her to a fall, (e.g. within three metres of any unprotected edge), without first assembling and attaching to an appropriate anchorage.



Safemaster Safety Products

31-33 Catalano Road, Canning Vale WA 6155 PO Box 1373 Canning Vale WA 6970 Ph: (08) 6243 3111

Fax: (08) 9456 5014

Email: info@safemaster.net.au Web: www.safemaster.net.au